

TABLE OF CONTENT

| 4 | PENDANT CONTROL STATION > Lady > Stilo > Direct > Kappa > Special Solutions |
|----|---|
| 9 | JOYSTICK / JOYSTICK STATION Joystick MC / MW Joystick Station Compact |
| 10 | RADIO REMOTE CONTROL > Jump > JoySys / JoyPlus |
| 12 | CROSS LIMIT SWITCH Lambda Alpha |
| 13 | EMERGENCY-STOP BUTTON Safety-Line |
| 14 | ENABLING SWITCH Accept-A Panel Mounted Accept-B Grip Housing Accept-C Safety Handle Bar |
| 16 | FOOT SWITCH > Gamma > Delta |
| 18 | MAIN-SWITCH / ON-LOAD-SWITCH Eco-Line Premium-Line |
| 20 | DC-CONTACTOR > Tecno 4 > Tecno 6 |

> Team

B-C

21

DC-CONNECTOR

- > Europe
- > Europe Air-Tech

22 ROTARY LIMIT SWITCH

- > FRS
- > FCN
- > FRM
- > primeCAM
- 26 ENCODER

27 ACCELERATION SENSOR

- 27 PINION GEAR
- 28 SL

SLIPRING

- > PRS
- > PRP
- > PMS
- > Roller
- > PME
- > EXD
- > KOMBI-PMS
- > PRM
- > PMP
- > PRG
- > PSG

30


ROTARX MINIATURE SLIPRING

- > Capsuled
- > Super Miniature
- > Hollow Shaft
- > Pancake
- > Fibre Optical
- > COAX
- > USB
- > HDMI
- > Without Housing
- > Windpower Slipring



SERIES LADY

Different Housing Sizes, Single-Row, 2-12 Buttons





CUSTOMER-SPECIFIC REQUIREMENTS

- Pre-Wiring
- Connectors
- Enabling Switches etc.

4 |



SERIES **STILO**

Different Housing Sizes, Double-Row, 4-14 Buttons





SERIES **DIRECT**

Main Circuit, Single-Row, 3 Buttons





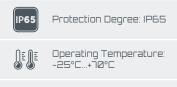






SERIES KAPPA

Different Housing Sizes, Single-Row, 1-20 Buttons



Ruxiliary / Control Circuit



O

Modular: maximum 20 Buttons, Individual Button Configuration











MC / MW

JOYSTICK SERIES MC/MW

1 or 2 Axis, Hand-Grip, Potentiometer





JOYSTICK STATION COMPACT

 Protection Degree: IP 65

 Image: Image: IP 65

 Image: Image

Modular Design, Individual Button Configuration

> Max. 4 Speed Levels, Hand Grip, Potentiometer, Labeling, Pre-Wiring and Connectors

1 or 2 Joysticks, max. 5 Buttons, Carrying Strap



CUSTOMIZED LAYOUTS

CONVEYOR AND HOIST TECHNOLOGY RADIO REMOTE CONTROL CONTROL UNIT FOR RADIO REMOTE APPLICATIONS


SERIES JUMP

Different Housing Sizes, Double-Row

PACKAGE CONTAINS

- Battery Charger
- 2 x Rechargable Batteries
- Carrying Strap
- Documentation
- Sticker Set for Labeling





UMD



- for Cabinet Mounting or
- with Housing for Outdoor Use



SERIES **JOYSYS / JOYPLUS**

Radio Remote Control with Joystick and Display









SERIES LAMBDA

Small Overall Dimensions, 2-4 Contacts





SERIES ALPHA

Protection Degree: IPES
Operating Temperature: -20°C...10°C
Max. Performance Level D. NoVAC Contacts Galvanically Isolated
Max. Performanc

12





SERIES ACCEPT A





SERIES ACCEPT B

Ideal for Danger Zones, Ergonomic Hand Grip, Compact Dimensions





MINIATURE FOOT SWITCHES SERIES GAMMA

For Simple Commercial or Industrial Environments





SERIES **DELTA**

Heavy-Duty Foot Switches, Modular Construction, Potentiometer



MAIN SWITCH / ON-LOAD-SWITCH

SERIES ECO-LINE

Economic Solution for Switch-Off



Protection Degree: IP65

Operating Temperature: -25°C...+10°C



 \geq

10A - 100A



Mounting Forms: Panel Mounted (4-Hole-Frontside Mounting), Enclosure Version 3 or 4 Poles



Lockable: Use of 3 Padlocks



Additional Auxiliary Contacts, Plastic Cable Glands







CONTROL OF BATTERY POWERED VEHICL DC-CONTACTOR FORKLIFT-TRUCKS, CLEANING MACHINES, POOTS OND SHIPS VEHICLE TECHNOLOGY

SERIES LOGO, TECNO, TEAM

Direct Current Contactors and Motor Reverser











SERIE **EUROPE, AIR-TECH, AMERICA**



Operating Temperature: -20°C...+90°C



80A / 160A / 320A



Series Air-Tech: Air Leadthrough, Reduce Charging Time, Positive Influence on Capacity of Battery, Increase Lifetime




Contacts made of 99,9% Electrolytic Copper



Acid- and Heat-Resistant. Acc. To EN1175-1, DIN 43589, FEM4007a, FEM4007b





CODING PIN

- Green = Dry-Cell Battery
- Grey = Wet Battery
- Yellow = Universal



AUXILIARY CONTACTS





STAGE TECHNOLOGY, CONVEYOR AND HOIST TECHNOLOGY

ROTARY LIMIT SWITCH

SERIES FRS

Compact Rotary Limit Switch, 2-4 Contacts









SERIES FCN

Movement Control of Industrial Machinery, 2-5 Contacts



WIND POWER INDUSTRY

ROTARY LIMIT SWITCH

SERIES FRM

Rotary Limit Switch with max. 12 Contacts



Protection Degree: IP66

Operating Temperature: -40°C...+80°C



۲ رب Modular: Contacts, Cams, Encoder with diverse Interfaces



Material Housing: Fibre-Reinforced Thermoplast Material Shaft: Stainless Steel

Contacts: 1ND/1NC Snap Action Switch, 1ND+1NC potential free Snap Action Switch



Encoder, Black Cover, Pinion Gear, Different Cam, Flange, Special Shaft, Cable, Connector, Adapter Plate etc.

MOVEMENT CONTROL OF NACELLE AND BLADE



SERIES **PRIMECAM**

Electronic Rotary Limit Switch with SIL2-Approval Absolute Accuracy $\ensuremath{\mathcal{Q}}, 1^\circ$





ROTARY ENCODERS MAGNETIC / OPTICAL

Accessory Rotary Limit Switches



26 | 📴



MEASUREMENT OF VIBRATION / ACCELERATION



SERIES ZETA

Mechanical Adaption of Rotary Limit Switches and Encoders





SPECIAL SIZES OR PROTOTYPES ON REQUEST

SLIPRING CRANES, PACKAGING MACHINES, AMUSEMENT R

SERIES PRS





SERIES PRP



SERIES PMS













SERIES **PME**












SERIES PRG



SERIES PSG







SERIES ROTAR X

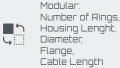
Compact Overall Size



Protection Degree: IPØØ-IP69 (on Request)




Operating Temperature: -20°C...+60°C



Material: Stainless Steel, Aluminium, Plastic





PLEASE SEND US YOUR SPECIFICATIONS FOR YOUR PROJECT

30 | 💽



MORE TYPES

Capsulated Version

AND

- Hollow Shaft
- Pancake
- Fibre Optical
- PS485
- USB
- Without Housing
- Wind Power Slipring
- Super Miniature 8mm



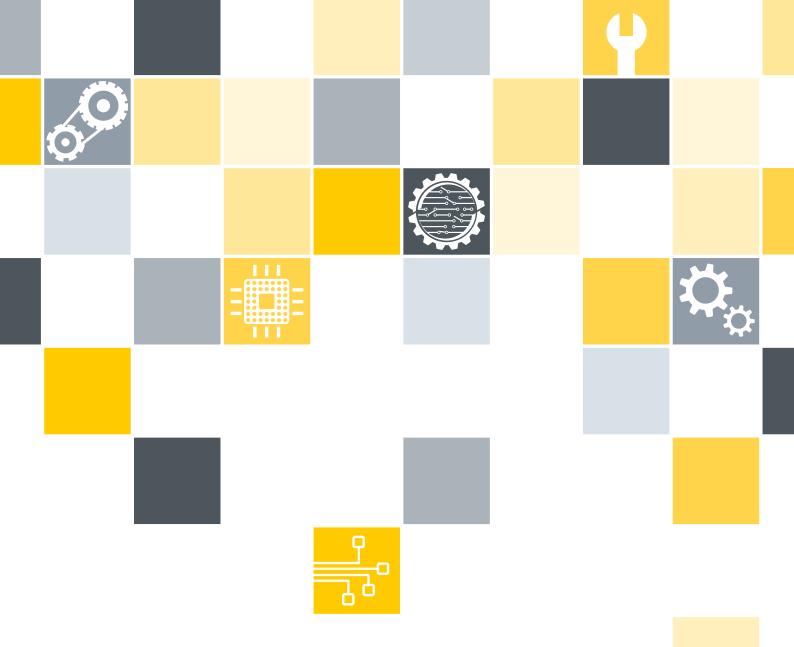
MORE INFORMATION AT

B-COMMAND

380 VAC/DC - 264

ROTAR

www.b-command.com





B-COMMAND GMBH

GRUETZMUEHLENWEG 46 22339 HAMBURG GERMANY P. +49 40-538092-50 F. +49 40-538092-85 WEB: WWW.B-COMMAND.COM MAIL: INF0@B-COMMAND.COM